VAISALA

GMP251 Carbon Dioxide Probe

For %-level measurements



Features

- Measurement range 0 ... 20 %CO₂
- Intelligent, standalone probe with analog and digital outputs
- Compatible with Vaisala Indigo products, Insight PC software, and RFL100 data logger
- Wide operating temperature range (-40 ... +60 °C) (-40 ... +140 °F)
- · IP65-classified housing
- Integrated temperature measurement for CO₂ compensation purposes
- Compensations also for pressure, oxygen, and humidity
- Sensor head heated to prevent condensation

Vaisala CARBOCAP® Carbon Dioxide Probe GMP251 is an intelligent probe for measuring carbon dioxide. This robust, standalone measurement device is designed for use in demanding applications, such as life science incubators, where stable, reliable, and accurate performance is required.

Benefits

- · Excellent long-term stability
- Reliable and accurate
- · Calibration certificate included

GMP251 is based on Vaisala's patented, latest-generation CARBOCAP technology that enables exceptional stability. A new type of infrared (IR) light source is used instead of the traditional incandescent light bulb, which extends the lifetime of GMP251.

GMP251 incorporates an internal temperature sensor for compensation of the CO_2 measurement according to ambient temperature. The effects of pressure and background gas can also be compensated for. The measurement range is 0 ... 20 $\%\mathrm{CO}_2$ and the sensor performance is optimized at 5 $\%\mathrm{CO}_2$ measurement.

The operating temperature range of the probe is wide ($-40 \dots +60 \text{ °C}$ ($-40 \dots +140 \text{ °F}$)), and the probe housing is classified as IP65. Condensation is prevented as the internal sensor head is heated. GMP251 is resistant to dust and most chemicals, such as H_2O_2 and alcohol-based cleaning agents.

Ease of use

GMP251 is a compact probe with easy and fast plug-in, plug-out installation. The surface of the probe is smooth, which makes it easy to clean. The probe provides several output options, including analog current and voltage outputs and digital RS-485 output with Modbus® protocol.

GMP251 can be connected to Indigo series transmitters and the Indigo80 handheld indicator for an extended range of output and configuration options. See www.vaisala.com/indigo.

For easy-to-use access to field calibration, device analytics, and configuration functionality, the probe can be connected to Vaisala Insight software for Windows®. See www.vaisala.com/insight.

Applications

GMP251 is ideal for life science incubators, cold storages, fruit and vegetable transportation, and for all demanding applications where stable and accurate %-level CO₂ measurements are needed.

A flow-through adapter with gas ports is available as an accessory, enabling tubing for easy and flexible remote measurement with a separate pump. A multiplexer can also be added for sampling gas from several locations. ¹⁾

Technical data

Measurement performance

Measurement range	0 20 %CO ₂	
Accuracy 1)		
At 5 %CO ₂	±0.1 %CO ₂	
At 0 8 %CO ₂	±0.2 %CO ₂	
At 8 20 %CO ₂	±0.4 %CO ₂	
-	10.4 %CO2	
Calibration uncertainty	+0.07.9/00	
At 5 %CO ₂	±0.07 %CO ₂	
At 20 %CO ₂	±0.27 %CO ₂	
Long-term stability	27.700 /	
At 0 8 %CO ₂	±0.3 %CO ₂ /year	
At 8 12 %CO ₂	±0.5 %CO ₂ /year	
at 12 20 %CO ₂	±1.0 %CO ₂ /year	
Temperature dependence		
With compensation at 5 %CO ₂ , 0 +50 °C (+32 +122 °F)	< ±0.05 %CO ₂	
With compensation, 0 20 %CO ₂ , -40 +60 °C (-40 +140 °F)	±0.045 % of reading/°C	
without temperature compensation at $5 \%CO_2$ (typical)	-0.25 % of reading/°C	
Pressure dependence		
With compensation at 5 %CO ₂ 700 1100 hPa	±0.05 %CO ₂	
With compensation, 0 20 %CO ₂ 500 1100 hPa	±0.015 % of reading/hPa	
Without compensation (typical)	+0.15 % of reading/hPa	
Humidity dependence		
With compensation, 0 20 %CO ₂ , 0 100 %RH	± 0.7 % of reading (at +25 °C (+77 °F))	
Without compensation (typical)	+0.05 % of reading / %RH	
O ₂ dependence		
With compensation, 0 20 %CO ₂ , 0 90 %O ₂	±0.6 % of reading (at +25 °C (+77 °F))	
Without compensation (typical)	-0.08 % of reading / %O ₂	
Start-up, warm-up, and response time		
Start-up time at +25 °C (+77 °F)	< 10 s	
Warm-up time for full spec.	< 4 min	
Response time (T90):		
With standard filter	< 1 min	
Flow-through option with > 0.1 l/min	< 1 min	
With spray shield	< 2 min	
Flow rate dependence (for flow-through option)		
Flow rate dependence:		
< 1 l/min flow	No effect	
1 10 I/min flow	< 0.6 % of reading/ I/min	

¹⁾ At 25 °C (77 °F) and 1013 hPa (incl. repeatability and non-linearity).

Compliance

EU directives and regulations	EMC, RoHS
EMC compatibility	EN 61326-1, basic electromagnetic environment
EMC emissions	CISPR 32 / EN 55032, Class B
Compliance marks	CE, RCM

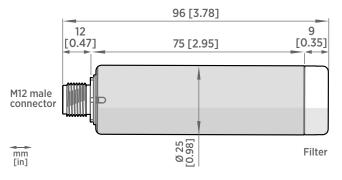
Operating environment

Operating temperature of CO ₂ measurement	-40 +60 °C (-40 +140 °F) ¹⁾
Storage temperature	-40 +70 °C (-40 +158 °F)
Humidity	0 100 %RH, non-condensing
Condensation prevention	Sensor head heating, when power on
IP rating, probe body	IP65
Chemical tolerance (temporary exposure during cleaning)	 H₂O₂ (2000 ppm, non-condensing) Alcohol-based cleaning agents (for example ethanol and IPA) Acetone Acetic acid
Pressure	
Compensated	500 1100 hPa
Operating	< 1.5 bar
Gas flow (for flow-through option)	
Operating range	< 10 I/min
Recommended range	0.1 0.8 I/min

Occasional short-term exposure to up to +90 °C (+194 °F) allowed, provided that the probe is fully installed inside the measured condition and power is switched on. Accuracy specification not applicable if used in temperatures above +60 °C (+140 °F).

Mechanical specifications

Weight, probe	45 g (1.59 oz)	
Connector type	M12 5-pin male	
Materials		
Probe housing	PBT polymer	
Filter	PTFE membrane, PBT polymer grid	
Connector	Nickel plated brass	
Dimensions		
Probe diameter	25 mm (0.98 in)	
Probe length	96 mm (3.78 in)	



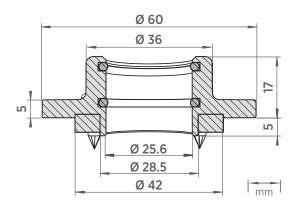
GMP251 dimensions

Inputs and outputs

Analog outputs	• 0 5/10 V (scalable), min. load 10 k Ω • 0/4 20 mA (scalable), max. load 500 Ω
Digital output	Over RS-485: • Modbus • Vaisala Industrial Protocol
Operating voltage	
With digital output in use	12 30 VDC
With voltage output in use	12 30 VDC
With current output in use	20 30 VDC
Power consumption	
Typical (continuous operation)	0.4 W
Maximum	0.5 W

35.4 77 80

Probe mounting flange 243261SP dimensions

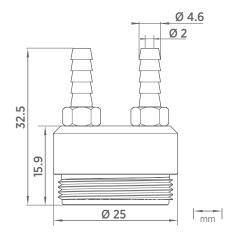


Probe mounting flange 243261SP dimensions, cross section

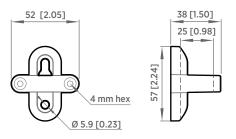
Spare parts and accessories

Standard membrane filter	ASM211650SP
Porous sintered PTFE filter	DRW243649SP
Probe connection cable with open wires (1.5 m)	223263SP
Probe connection cable with open wires (1.5 m), shielded	254294SP
Probe connection cable with open wires (3 m)	26719SP
Probe connection cable with open wires (10 m)	216546SP
Probe connection cable with open wires and 90° plug (0.6 m)	244669SP
Probe connection cable with open wires and 90° plug (1.5 m)	255102
MI70 connection cable, M12 5-pin	CBL210472
Flat cable for GMP250 probes, M12 5-pin	CBL210493SP
Indigo USB adapter 1)	USB2
Probe mounting clips (2 pcs)	243257SP
Probe mounting flange	243261SP
Probe holder assembly	ASM213582
Flow-through adapter with gas ports	ASM211697SP
Calibration adapter	DRW244827SP
Spray shield	ASM212017SP

¹⁾ Vaisala Insight software for Windows available at www.vaisala.com/insight



Flow-through adapter with gas ports ASM211697SP. Suitable for tubes with 4 mm inner diameter.



Probe holder ASM213582 dimensions



For more information, visit www.cik-solutions.com or contact us at info@cik-solutions.com



mm [in]